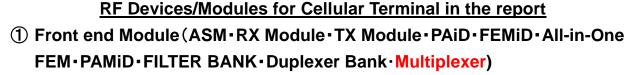
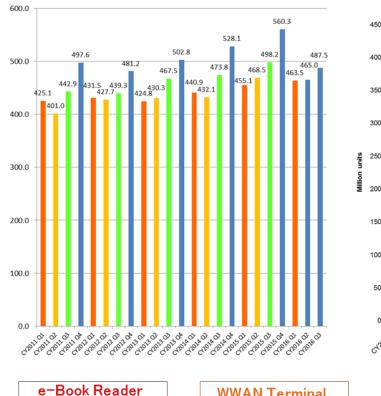
Navian Marketing Report

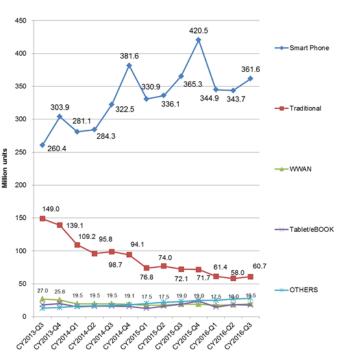
RF Devices/Modules For Cellular Terminal Quarterly Market Report Q3 2016 Released on January 28, 2017



- 2 Antenna Switch (Main RF/Diversity) Power Amplifier Module 4 Duplexer
- **(5)** Band Pass Filter **(6)** TCXO



Cellular Terminal Shipment History

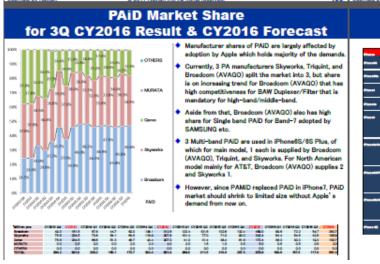




Report Sample

PAMID Market Share for 3Q CY2016 Result & CY2016 Forecast 2/2 The key to strength in PAMD market is competitiveness of middle-band PAMD. And key part of middle-band PAMID is Multiplexer, and Duplexer is its composing element Broadcom has monopolistic share of Duplexer for Band-25, said to be the most difficult. There are companies other than them that mass-produce Band-25 Duplexer, but they have limited record Factor behind this is that they cannot beat Broadcom Duplexer in terms of product features. Furthermore, Broadcom has produced this compound component (pategorized under FEMD) in our report) that combined the second secon 2 Duplexers and GPS Filter, called "Quadplexer", for Dual band CDMA(PCS/US Cellular) in North Am This design technology is used effectively in their Multiplexer. Meanwhile, MURATA developed new Duplexer "IHP" for Band-25, based on their SAW technology that imple product features as good as Broadoom's BAW Duplexer, and are developing Middle-band PAMiD using this. However, while MURATA has overwhelming share in market of SAW Duplexer, the standard component for low-band Duplexer, they do not stand out as much as Skyworks in low-band PAMD market. For business expansion, MURATA should face challenges on both the product and application side of their Power Amplifier in the near future. PAMiD Supply chain

Smartphones	High-band	Middle-band	Low-band	Local-band	Integrated Multiplexer			
GALAXY 58	Broadcom	Broadcom	Skyworks/MURATA	-	-			
GALAXY 57	Broadcom	Broadcom/Qorvo	SkyworkaMURATA	-	1/3,25/4 Multiplexer			
Huswel P9	Skyworks	Skyworks	Skyworks	-	1/3,2/4 Switching Multiplexer			
Phone7	Broadcom	Broadcom	Skyworka/Qorvo	MURATA	1/3,25/4 Multiplexer			
Emple hv Navian © 2017 Navian Inn All rinkte reservert 139								



	s/Modules For Cellular TerminalQ
RF Devices	
	-CD-ROM (PDF 1
OThe date of issue	January 28, 2017
OThe Documents of the report	The PDF file of 211 SLIDES : MS PowerPoint based/
OReport price	JP¥168,000
OAnnual subscription for four quar	terly issues JP¥560,000(JP¥140,000/report)
* Additional notes for compa	anies with more than 10,000 employees on a consolidated basis.
If you will share our report	ts between different departments or subsidiaries and affiliated c
Method of order	
OBY Attached FAX ORDER FORM	1 Fax.+81-3-5303-1304
OBY Email order@navian.co.jp	with your information as same as FAX ORDER FORM
■PAYMENT	
	Yen to the bank account of the Navian, Inc.
Please Bank Transfer in Japanese `	he report.
Please Bank Transfer in Japanese ` The report's bill will be sent with th	he report.

Non-Voice

æ

E-book

C ablet

Voice

PAMID Market Share Breakdown per Product Type

Product of	COMPANY OF	division in	Orders of	COMM SH	COMPANY OF	0.000	072634	COMPANY OF	0.0010.00	COMPANY OF	CHINE SE	1000	COMPANY.	0.001.00	or protocol	1000
rig-land													1.0			
Ministra Award											-					140
Low hereit																
NUMBER OF TAXABLE PARTY.																
NUMBER OF TAXABLE PARTY.														-		
														110		5
right work														1.0		5
winds have														- 18		
in the last														-		1940
											114					į.
rig.iwd							64							18	. N	
winds have																
Los best														-		
replaced TOO														1.0		10
																ž
right and																
Ministra Award																
Low best																-
and and																
												-				
righ band			:				5			:	5	-	187		1	2
Middle Band											184			84		
Low-band											184		-	18.4	-	199.7
Malantaphane 199																-
Material Sectors							-									
Local Jane							-									-
High-Seal TWO							-							1.6		1.0
												1014	10.7		100.0	-

v Ne	Nevian © 2017 Nevian Inc. All rights reserved. 1										140						
		P/	AiC) iı	n S	Buo	cc	es	siv	'e i	Ph	on	es)			
			Syste		-	to you da	Ratio	***	1916. 1944	Marine	ingen a	in partie	Sign dis	872	int.	1963. R pre	••••
				1.00												- 1 pr	400
				1.00					****							1 (m)	400
		-	-	1.00												1 per	100
	***			1.00												1,000	****
	***	-		1.00												1,00	
•				1.00			1.00.100		4,000								-
	••			1.00				MB-97	4944							6,000	
-				1.00							-	-	-			6,000	-
	••			1.00					****				-			6,000	-
•••				1.00										-		A 100	-
	107°2			1.00					4,000	100.100		Marina Marina				A 100	****
				1.00							-		-	-		4,00	-

Quarterly Market Report Q3 2016 file)-

/Excel data/JPEG files of Teardown photos

companies, you need to purchase the corporate license. Please confer with us.



PHASE 1. CELLULAR TERMINAL SHIPMENT AND UPDATE

- 1. Cellular Terminal Quarterly Shipment History
- 2. Cellular Terminal Quarterly Shipment by Product Type
- 3. Cellular Terminal Quarterly Shipment by Standard
- 4. Cellular Terminal Annual Shipment
- 5.Annual Shipment History CY2000-CY2016
- 6. Annual Cellular Terminal Shipment Trend by Product Type
- 7. Annual Cellular Terminal Shipment Trend by Cellular Standard

PHASE 2. SHIPMENT AND STATUS OF CELLULAR TERMINAL KEY MANUFACTURER

- 1. Cellular Terminal Shipment by Maker & Product Type 1Q 2013-3Q2016
- 2. Cellular Terminal Shipment by Maker & & Cellular Standard 10 2013-302016
- 3. Annual Cellular Terminal Market Share Trend
- (1) Cellular Terminal Shipment by Manufacturer & Product Type CY2013-CY2016
- (2) Cellular Terminal Shipment by Manufacturer & Cellular Standard CY2013-CY2016
- 4. RF Platform Market Share by Cellular Terminal Manufacturer
- (1) UMTS RF Platform Market Share by Cellular Terminal Manufacturer Quarterly data: 1Q 2013-3Q2016
- Annual data: CY2012-CY2016
- (2) UMTS RF Platform Market Share by Cellular Terminal Manufacturer Quarterly data: 1Q2013-3Q2016 Annual data: CY2012-CY2016

PHASE 3. RF Devices / Modules

For Cellular Market Trend

- 1. Front End Modules
- (1) Quarterly Front End Module Market Trend
- (2) Annual Front End Module Market Trend by CY2016
- (3) Detailed Data of Front End Module Marke
- (4) 3Q2016 : Front End Module Market Size & Trend by Product
- ①Antenna Switch Module
- 2 RX Module
- 3TX Module
- ④FEMiD
- ⑤All-in-One FEM
- ⑥PAMiD

(7)PAiD (8) Filter Bank

- Ouplexer Bank
- 10Multiplexer(Quadplexer)

2. Antenna Switches

- (1) Antenna Switch Market Size in 3Q2016 Antenna Switch TOTAL Market Size Antenna Switch for Main RF Market Size by Throw Count Antenna Switch for Main RF Market Size by Substrate
- Antenna Switch for Diversity Market Size by Substrate
- (2) Quarterly Detailed Data of Antenna Switches
- (3) Annual Market Size of Antenna Switch in CY2016 Market Forecast of Antenna Switch Market Forecast of Antenna Switch for Main RF by Throw Count Market Forecast of Antenna Switch for Main RF by Substrate
- Market Forecast of Antenna Switch for Diversity by Substrate
- (4) Annual Detailed Data of Antenna Switch Market
- 3. Power Amplifier Module
- (1) Power Amplifier Module Market Size in 3Q2016
- (2) Annual Market Size of Power Amplifier Module by Product Type in CY2016 (3) Annual Detailed Data of Power Amplifier Module Market
- 4. Duplexers
- (1) Duplexer Market Size in 3Q2016
- (2) Annual Market Size of Duplexer by Band in CY2016
- (3) Annual Detailed Data of Duplexer Market
- 5. Band Pass Filters
- (1) Band Pass Filter Market Size in 3Q2016
- (2) Annual Market Size of Band Pass Filter in CY2016
- 6. TCXOs
- (1) TCXO Market Size in 3Q2016
- (2) Annual Market Size of TCXO in CY2016

PHASE 4.RF COMPONENT/MODULE **KEY MANUFACTURER TEREND**

- 1. Front End Modules (1) Antenna Switch Module ASM Market Share for Q2 CY2016 Result & CY2016 Forecast ASM Market Share Breakdown per Product Type
- (2) RX Module
 - RX Module Market Share for Q2 CY2016 Result & CY2016 Forecast RX Module Market Share Breakdown per Product Type
- (3) TX Module

TX Module Market Share for Q2 CY2016 Result & CY2016 Forecast TX Module Market Share Breakdown per Product Type (4) FEMiD FEMiD Market Share for Q2 CY2016 Result & CY2016 Forecast FEMiD Market Share Breakdown per Product Type (5) PAiD PAiD Market Share for Q2 CY2016 Result & CY2016 Forecast PAiD Market Share Breakdown per Product Type (6) Filter Bank Filter Bank Market Share for Q2 CY2016 Result & CY2016 Forecast Filter Bank Market Share Breakdown per Product Type (6) Duplexer Bank Duplexer Bank Market Share for Q2 CY2016 Result & CY2016 Forecast Duplexer Bank Market Share Breakdown per Product Type (7) Multiplexer Multiplexer Market Share for Q2 CY2016 Result & CY2016 Forecast Multiplexer Market Share Breakdown per Product Type 2. Antenna Switches (1) Antenna Switch Market Share for Q2 CY2016 Result & CY2016 Forecast Antenna Switch for Main RF Antenna Switch for Main RF =>SP7T (2) Quarterly Antenna Switch for Main RF Market Share Breakdown per Product Type (3) Annual Antenna Switch for Main RF Market Share Breakdown per Product Type (4) Quarterly Antenna Switch for Diversity Market Share Breakdown per Product Type

(5) Annual Antenna Switch for Diversity Market Share Breakdown per Product Type

(6) Antenna Switch Supply chain

- 3. Power Amplifier Module
- (1) PAM Market Share for Q2 CY2016 Result & CY2016 Forecast (2) 3G/4G PAM Market Share for Q2 CY2016 Result & CY2016 Forecast
- (3) UMTS PAM Supply chain
- (4) M/M PAM Type & Supply Chain
- (5) M/M PAM Market Share for Q2 CY2016 Result & CY2016 Forecast
- (6) MM PA Shipment Breakdown per Manufacturer
- (7) Quarterly PAM Market Share Breakdown per Product Type
- (8) Annual Power Amplifier Module Market Share Breakdown
- www.navian.co.jp

RF Devices/Modules For Cellular Terminal Quarterly Market Report Q32016

Duplexers

per Product Type

- (1) Duplexer Market Share for Q2 CY2016 Result & CY2016 Forecast
- (2) Duplexer Supply chain
- (3) Quarterly Duplexer Market Share Breakdown per Product Type
- (4) Annual Duplexer Market Share Breakdown per Product Type
- 5. Band Pass Filters
- (1) BPF Market Share for Q2 CY2016 Result & CY2016 Forecast
- (2) BPF Market Share history by Product Type: SAW & BAW
- 6. TCXOs
- (1) TCXO Market Share for Q2 CY2016 Result & CY2016 Forecast
- (2) TCXO Market Share Breakdown per Product Type
- (3) TCXO Supply chain

PHASE 5.Hot Products Teardown

- 1. Teardown Summary except iPhone7 Product outline: Product type/Release date/price/Network RF Components / Modules useage
- 2. Huawei P9 EVA-L09
- (1) RF Circuit Block-diagram Estimation
- (2) Motherboard pictures & Major components/modules
- (3) RF Section pictures & RF Components / Modules

3.OPPO R9m

- (1) RF Circuit Block-diagram Estimation
- (2) Motherboard pictures & Major components/modules
- (3) RF Section pictures & RF Components / Modules

4.0PPO R9 Plusm

- (1) RF Circuit Block-diagram Estimation
- (2) Motherboard pictures & Major components/modules
- (3) RF Section pictures & RF Components / Modules
- 5.ZTE NUBIA Z11 Mini NX529J
- (1) RF Circuit Block-diagram Estimation
- (2) Motherboard pictures & Major components/modules
- (3) RF Section pictures & RF Components / Modules

6. iPhone7

- (1) RF Modules in iPhone 7 Preliminary estimate Estimation
- (2) iPhone 7 A1779 Japan Model RF Circuit Estimation
- (3) iPhone 7 A1779 Motherboard pictures & Major components/modules
- (4) iPhone 7 A1779 RF Section pictures & RF Components / Modules

ORDER FORM ATTN: NAVIAN INC. Fax : +81-3-5303-1304

RF Devices/Modules For Cellular Terminal Quarterly Market Report English Version

	Price	Initial
RF Devices/Modules For Quarterly Market Report	JPY168,000	
Annual Report (four quarterly issues)	JPY560,000	

* Additional notes for companies with more than 10,000 employees on a consolidated basis.
If you will share our reports between different departments or subsidiaries and affiliated companies, you need to purchase the corporate license. Please confer with us.

Annual subscribers (four quarterly issues) – please check ONE invoicing option below.

Full invoicing (invoiced upon first report delivery).

Split invoicing (quarter invoicing upon quarterly report delivery).

YOUR P.O. NUMBER		
	For our invoice refere	ncing purpose.

Date of order	(YYYY) / (I	MM)	/ (DD)		
First name		Last name			
Company					
Job title		Department			
Address					
State/Province		Zip code	C	Country	
Contact Phone		FAX	·	·	
E-mail	@				

Authorizing Signature

Signature Date

CONTACT

ATTN: Yoshiyasu Andoh E-mail: andoh@navian.co.jp

Navian Inc. 2-18-2, Zenpukuji, Suginami-ku, Tokyo 167-0041, Japan Phone: +81-3-5303-1303 Fax: +81-3-5303-1304