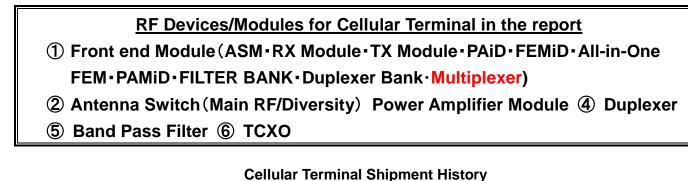
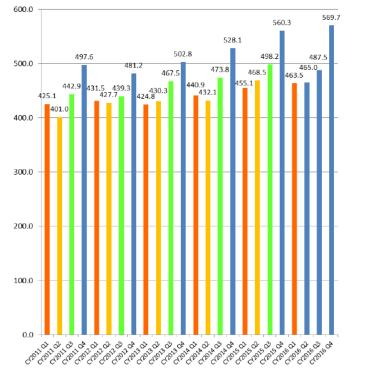
Navian Marketing Report

RF Devices/Modules For Cellular Terminal Quarterly Market Report Q4 2016 Released on 2017/05/30





e-Book Reader

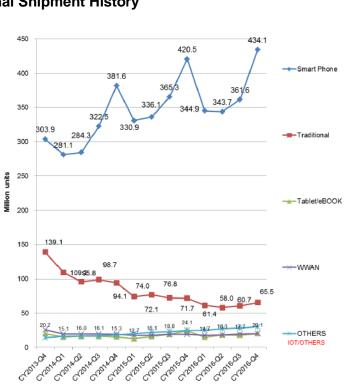
Tablet PC

Re


E-book

C

ablet







* Additional notes for companies with more than 10,000 employees on a consolidated basis. If you will share our reports between different departments or subsidiaries and affiliated companies, you need to purchase the corporate license. Please confer with us. Method of order OBY Attached FAX ORDER FORM Fax.+81-3-5303-1304 OBY Email order@navian.co.jp with your information as same as FAX ORDER FORM PAYMENT Please Bank Transfer in Japanese Yen to the bank account of the Navian. Inc. The report's bill will be sent with the report.

- Payment term is within 1 month after you receive the report.
- ■PUBLISHER
- Navian Inc. http://www.navian.co.jp

A N173

X

480212F0288F05A

Adapter

Non-Voice

Voice

Report Sample

| iah i | CY2014 Q1 | CY2014 O2 | CY2014 03 | CY2014 C4 | CY2015-01 | CY2015 Q2 | CY2015 Q3 | CY2015 Q4 | CY2016 O1 | CY2016 Q2 | CY2016-03 | CY2016 OH | 000 | YOY |
|---------------|-----------|-----------|-----------|-----------|-----------|-----------|-----------|-----------|-----------|-----------|-----------|-----------|--------|--------|
| For Main RF | 393.5 | 435.9 | 453.2 | 511.3 | 404.1 | 470.7 | 545.0 | 575.7 | 614 | 535.0 | 570.2 | 603.1 | 119.0% | 115.0% |
| For Density | 187.0 | 204.2 | 227.5 | 275.2 | | | 373.2 | 402.4 | 301.9 | 422.0 | 550.2 | 015.5 | 111.9% | 127.0% |
| TOTAL | 500.5 | 640.1 | 600.7 | 706.5 | 090.2 | 774.5 | 919.0 | 1,050.1 | 636.2 | 957.0 | 1,120.4 | 1,290.0 | 115.9% | 122.7% |
| For Main RF | 120.6 | 133.7 | 130.6 | | | 140.9 | | | \$27.3 | | | | 116.0% | |
| For Diversity | 42.1 | 44.0 | 47.0 | | | | 77.9 | | 80.0 | | | | 110.3% | 122.9% |
| TOTAL | 102.6 | 178.5 | 105.7 | 212.3 | 105.0 | 203.2 | 237.6 | 267.7 | 207.3 | 230.9 | 207.4 | 203.5 | 113.5% | 112.4% |
| | | | | | | | | | | | | | | |
| by Navian | | | | © 2017 | Navian | Inc. All | rights re | eserved. | | | | | | 11 |



PHASE 1. CELLULAR TERMINAL SHIPMENT AND UPDATE

- 1. Cellular Terminal Quarterly Shipment History
- 2. Cellular Terminal Quarterly Shipment by Product Type
- 3. Cellular Terminal Quarterly Shipment by Standard
- 4. Cellular Terminal Annual Shipment
- 5.Annual Shipment History CY2000-CY2016
- 6. Annual Cellular Terminal Shipment Trend by Product Type
- 7. Annual Cellular Terminal Shipment Trend by Cellular Standard

PHASE 2. SHIPMENT AND STATUS OF CELLULAR TERMINAL KEY MANUFACTURER

- 1. Cellular Terminal Shipment by Maker & Product Type 1Q 2013-4Q2016
- 2. Cellular Terminal Shipment by Maker & & Cellular Standard 10 2013-402016
- 3. Annual Cellular Terminal Market Share Trend
- (1) Cellular Terminal Shipment by Manufacturer & Product Type CY2013-CY2016
- (2) Cellular Terminal Shipment by Manufacturer & Cellular Standard CY2013-CY2016
- 4. RF Platform Market Share by Cellular Terminal Manufacturer
- (1) UMTS RF Platform Market Share by Cellular Terminal Manufacturer Quarterly data: 1Q 2013-4Q2016
- Annual data: CY2012-CY2016
- (2) UMTS RF Platform Market Share by Cellular Terminal Manufacturer Quarterly data: 1Q2013-4Q2016 Annual data: CY2012-CY2016

PHASE 3. RF Devices / Modules

For Cellular Market Trend

- 1. Front End Modules
- (1) Quarterly Front End Module Market Trend
- (2) Annual Front End Module Market Trend by CY2016
- (3) Detailed Data of Front End Module Marke
- (4) 4Q2016 : Front End Module Market Size & Trend by Product
- ①Antenna Switch Module
- 2 RX Module
- ③TX Module
- ④FEMiD
- ⑤All-in-One FEM
- ⑥PAMiD

- ⑦PAiD
- (8)Filter Bank Ouplexer Bank
- 10Multiplexer(Quadplexer)

2. Antenna Switches

- (1) Antenna Switch Market Size in 4Q2016 Antenna Switch TOTAL Market Size Antenna Switch for Main RF Market Size by Throw Count Antenna Switch for Main RF Market Size by Substrate
- Antenna Switch for Diversity Market Size by Substrate
- (2) Quarterly Detailed Data of Antenna Switches
- (3) Annual Market Size of Antenna Switch in CY2016 Market Forecast of Antenna Switch Market Forecast of Antenna Switch for Main RF by Throw Count Market Forecast of Antenna Switch for Main RF by Substrate
- Market Forecast of Antenna Switch for Diversity by Substrate
- (4) Annual Detailed Data of Antenna Switch Market
- 3. Power Amplifier Module
- (1) Power Amplifier Module Market Size in 4Q2016
- (2) Annual Market Size of Power Amplifier Module by Product Type in CY2016 (3) Annual Detailed Data of Power Amplifier Module Market
- 4. Duplexers
- (1) Duplexer Market Size in 4Q2016
- (2) Annual Market Size of Duplexer by Band in CY2016
- (3) Annual Detailed Data of Duplexer Market
- 5. Band Pass Filters
- (1) Band Pass Filter Market Size in 4Q2016
- (2) Annual Market Size of Band Pass Filter in CY2016
- 6. TCXOs
- (1) TCXO Market Size in 4Q2016
- (2) Annual Market Size of TCXO in CY2016

PHASE 4.RF COMPONENT/MODULE **KEY MANUFACTURER TEREND**

- 1. Front End Modules (1) Antenna Switch Module ASM Market Share for Q4 CY2016 Result & CY2016 Forecast ASM Market Share Breakdown per Product Type
- (2) RX Module
 - RX Module Market Share for Q4 CY2016 Result & CY2016 Forecast RX Module Market Share Breakdown per Product Type
- (3) TX Module

- TX Module Market Share for Q4 CY2016 Result & CY2016 Forecast TX Module Market Share Breakdown per Product Type (4) FEMiD FEMiD Market Share for Q4 CY2016 Result & CY2016 Forecast FEMiD Market Share Breakdown per Product Type (5) PAiD PAiD Market Share for Q4 CY2016 Result & CY2016 Forecast PAiD Market Share Breakdown per Product Type (6) Filter Bank Filter Bank Market Share for Q4 CY2016 Result & CY2016 Forecast Filter Bank Market Share Breakdown per Product Type (6) Duplexer Bank Duplexer Bank Market Share for Q4 CY2016 Result & CY2016 Forecast Duplexer Bank Market Share Breakdown per Product Type (7) Multiplexer Multiplexer Market Share for Q4 CY2016 Result & CY2016 Forecast Multiplexer Market Share Breakdown per Product Type 2. Antenna Switches (1) Antenna Switch Market Share for Q4 CY2016 Result & CY2016 Forecast Antenna Switch for Main RF Antenna Switch for Main RF =>SP7T (2) Quarterly Antenna Switch for Main RF Market Share Breakdown per Product Type (3) Annual Antenna Switch for Main RF Market Share Breakdown per Product Type (4) Quarterly Antenna Switch for Diversity Market Share Breakdown per Product Type
- (5) Annual Antenna Switch for Diversity Market Share Breakdown per Product Type
- (6) Antenna Switch Supply chain
- 3. Power Amplifier Module
- (1) PAM Market Share for Q4 CY2016 Result & CY2016 Forecast (2) 3G/4G PAM Market Share for Q4 CY2016 Result & CY2016 Forecast (3) UMTS PAM Supply chain (4) M/M PAM Type & Supply Chain
- (5) M/M PAM Market Share for Q4 CY2016 Result & CY2016 Forecast
- (6) MM PA Shipment Breakdown per Manufacturer
- (7) Quarterly PAM Market Share Breakdown per Product Type
- (8) Annual Power Amplifier Module Market Share Breakdown
- www.navian.co.jp

RF Devices/Modules For Cellular Terminal Quarterly Market Report Q42016

4. Duplexers

per Product Type

(1) Duplexer Market Share for Q4 CY2016 Result & CY2016 Forecast

- (2) Duplexer Supply chain
- (3) Quarterly Duplexer Market Share Breakdown per Product Type
- (4) Annual Duplexer Market Share Breakdown per Product Type
- 5. Band Pass Filters
- (1) BPF Market Share for Q4 CY2016 Result & CY2016 Forecast
- (2) BPF Market Share history by Product Type: SAW & BAW
- 6. TCXOs
- (1) TCXO Market Share for Q4 CY2016 Result & CY2016 Forecast
- (2) TCXO Market Share Breakdown per Product Type
- (3) TCXO Supply chain

PHASE 5.Hot Products Teardown

1. Teardown Summary

Product outline: Product type/Release date/price/Network RF Components / Modules useage

- 2. Samsung Galaxy S7 Edge SM-G935S
- High-end Smartphone compatible with Up-link CA -
- **3.GINONEE M6 Plus**

- GINONEE latest popular Smartphone compatible with down-link CA-

- 3.Huawei P10 VTR-L29
- Huawei Latest High-end Smartphone -
- 4.VIVO Y55
- VIVO popular Smartphone -

ORDER FORM ATTN: NAVIAN INC. Fax : +81-3-5303-1304

RF Devices/Modules For Cellular Terminal Quarterly Market Report English Version

| | Price | Initial | |
|---|---|------------|--|
| RF Devices/Modules For Quarterly Market Report | | JPY168,000 | |
| Annual Report (four quarterly issues) | From YY (), QTR. () for one year. *Example: YY (11), QTR. (2). | JPY560,000 | |

* Additional notes for companies with more than 10,000 employees on a consolidated basis.
If you will share our reports between different departments or subsidiaries and affiliated companies, you need to purchase the corporate license. Please confer with us.

Annual subscribers (four quarterly issues) – please check ONE invoicing option below.

Full invoicing (invoiced upon first report delivery).

Split invoicing (quarter invoicing upon quarterly report delivery).

| YOUR P.O. NUMBER | | |
|------------------|------------------------|----------------|
| | For our invoice refere | ncing purpose. |

| Date of order | (YYYY) / (| MM) | / (DD |) | |
|----------------|------------|------------|-------|---------|--|
| First name | | Last name | | | |
| Company | | | | | |
| Job title | | Department | | | |
| Address | | | | | |
| State/Province | | Zip code | | Country | |
| Contact Phone | | FAX | | | |
| E-mail | @ | | | | |

Authorizing Signature

Signature Date

CONTACT

ATTN: Yoshiyasu Andoh E-mail: andoh@navian.co.jp

Navian Inc. 2-18-2, Zenpukuji, Suginami-ku, Tokyo 167-0041, Japan Phone: +81-3-5303-1303 Fax: +81-3-5303-1304