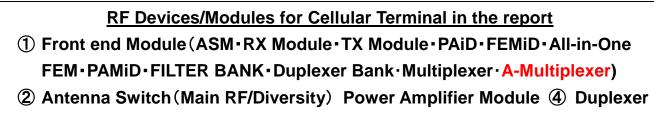
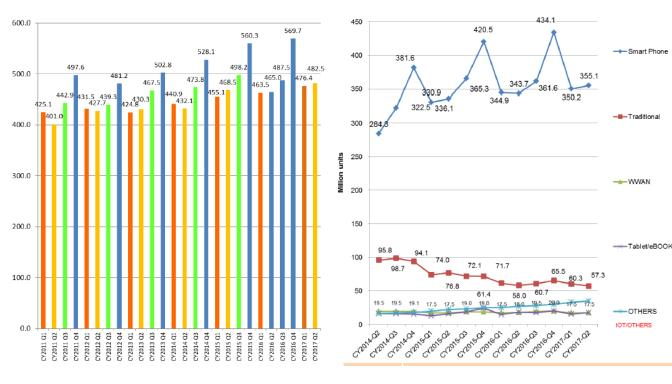
# Navian Marketing Report

# RF Devices/Modules For Cellular Terminal Quarterly Market Report 10 2017 Released on August 28, 2017




**(5)**Band Pass Filter **(6)**TCXO



#### **Cellular Terminal Shipment History**







Outline of the report		
RF Devices/	Modules	For Cellular Terminal
		-CD-ROM (PDF
OThe date of issue	August 28,	2017
OThe Documents of the report	The PDF fi	le of 224 SLIDES : MS PowerPoint bas
OReport price		JP¥168,000
OAnnual subscription for four quar	terly issues	JP¥560,000(JP¥140,000/report)
* Additional notes for compa	anies with more	than 10,000 employees on a consolidated b
If you will share our report	ts between diffe	rent departments or subsidiaries and affiliate
Method of order		
OBY Attached FAX ORDER FORM	I Fax.+81-3-5	303–1304
OBY Email order@navian.co.jp	o with your inf	formation as same as FAX ORDER FOI
PAYMENT		
Please Bank Transfer in Japanese	Yen to the ba	nk account of the Navian, Inc.
The report's bill will be sent with the	he report.	
Payment term is within 1 month aft	ter you receiv	e the report.
PUBLISHER		
Navian Inc. http://www.navian.co.	·	

Non-Voice

Voice

	Filter(Duplexe & BPF) Suppliers Outline										
		Technol	ogy		отна	85	Capacity	Main Custon			otes .
dom	•	•		не	•	•	SAW 2500	CNWSAMEUNGA			LEPAMDG 27
•	+	+	•	-	•	•	SAW 800	AppleSAMEUNG		いったのである。 は、 ののでたる。	
(com)	•	•	•	-	•	•	SAW1000 DAW100	CNWSAMEUNGIS	kyvoria 🕴	EMEQuation ログラットフィ はまへ	ma社協員するが、 (一ムメーカーは
DEN	•	•	•	-		•	SAW 450 DAW 50	China		· *	まが拡大する 十月けメインの
	•	•	•	•	•	•	SAW 450	SAMEUNGCHIM		(f)。 使服力向上的	
	•	•	•	•	•	•	SAW 50 DAW 200	Apple/China		間で注意的 間で注意を の	的には、語言・数 とかし切れない
	•	•	•	-	•	•	SAW 350 DAW IBle	Apple/SAMEUNG	,	BET, DAVE	
•	•	•	-	-	1	•	SAW 100	CNWMOTOROLA	-	自動構成TC And-25の構成 執動型力に開	ALISTO, MILISTO, MIL
			I	СХ	O Ma	ark	et Si	nare			
an a	110 110 110 110		(20	CX 17 = Partron	Resi	Alt Ma oh ND	& CY jority of i ipset that	Phone7 relea uses 2 TCX( DS are the 3	sed in S O, and s	Sept. add	opted Intel nat Kyocera
			<b>720</b>	17 = Partron - TEW = IN2	Resi	<ul> <li>Ma oh NE the</li> <li>Sit</li> </ul>	& CY ajority of i ipset that DK, and KI am. tuation wh preservin	2017 Phone7 relea uses 2 TCX( DS are the 3 mere Kyocera g their produ	sed in 5 0, and s manufa maintai otion o	Sept. add seems th cturers : ins over apacity (	opted Intel nat Kyocera supplying 40% share, during
an a			<b>720</b>	17 = Partron - TEW = IN2	Resu	<ul> <li>Ma oh NE the</li> <li>Sit by pe fro</li> </ul>	& CY gority of I ipset that DK and KI em. tuation wh preservin riod of TC om 2015.	2017 Phone7 relea uses 2 TCX OS are the 3 nere Kyocera g their produ	sed in 3 O, and s manufa maintai otion o recover	Sept. add eems th cturers : ins over apacity o y, is cor	opted Intel nat Kyocera supplying 40% share, during ntinuing
				17 = Partron = TEW = TEW = TRO = RANION	Resu	<ul> <li>Ma oh NE the</li> <li>Sit by pe fro</li> <li>TC</li> </ul>	& CY giority of i ipset that DK, and Ki am. tuation wh preservin riod of TC om 2015. XO indus	2017 Phone7 relea uses 2 TCX( DS are the 3 mere Kyocera g their produ	sed in 3 0, and s manufa maintai otion o recover	Sept. add eems th cturers : ins over apacity o y, is cor	opted Intel nat Kyocera supplying 40% share, during ntinuing
		39 39 8 39 9 9 9 9 10 9 10 9 10 1		17 = Partran = TEW = INZ = MARON = SERCE E = THC	Resu	<ul> <li>Ma oh NE the</li> <li>Sit by pe fro</li> <li>TC</li> </ul>	& CY giority of i ipset that DK, and Ki am. tuation wh preservin riod of TC om 2015. XO indus	2017 Phone7 relea uses 2 TCX( DS are the 3 mere Kyocera ing their produ (XO demand) try is now be	sed in 3 0, and s manufa maintai otion o recover	Sept. add eems th cturers : ins over apacity o y, is cor	opted Intel nat Kyocera supplying 40% share, during ntinuing
				17 Partron TEW NO RANDON SANDON	Resi non	<ul> <li>Ma oh NE the</li> <li>Sit by pe fro</li> <li>TC</li> </ul>	& CY giority of i ipset that DK, and Ki am. tuation wh preservin riod of TC om 2015. XO indus	2017 Phone7 relea uses 2 TCX( DS are the 3 mere Kyocera ing their produ (XO demand) try is now be	sed in 3 0, and s manufa maintai otion o recover	Sept. add eems th cturers : ins over apacity o y, is cor	opted Intel nat Kyocera supplying 40% share, during ntinuing
				17 Partron Tew NATON NATON THE NOS	Resi non	Alt Ma oh NE the sit by pe fro Ky	& CY jority of i ipset that IK, and KJ em. tuation wh preservin ind of TC im 2015. IXO indus iocorra, KD	2017 Phone7 relea uses 2 TCX( DS are the 3 mere Kyocera ing their produ (XO demand) try is now be	sed in 3 0, and s manufa maintai otion o recover	Sept. add eems th cturers : ins over apacity o y, is cor	opted Intel nat Kyocera supplying 40% share, during ntinuing
				17 Patron Tew NO NO NO NO NO NO NO NO NO NO	Rest Plot	Alt Ma oh NE thi Sit by pe fro Ky	& CY gority of i ipset that IK, and KI em. tuation wh preservin riod of TC im 2015. IXO indus vocera, KD	2017 Phone? releas uses 2 TCX( 25 are the 3 are Kyocera ig their produ XO demand try is now be S, NDK, and	maintai otion o recover ing repr TXC.	Sept. add seems th cturers a ns over apacity of y, is con resented	at Kyocera supplying 40% share, during trinuing 1 by the 4,
			(20 	<ul> <li>Partran</li> <li>Partran</li> <li>TEW</li> <li>ING</li> <li>RANZY</li> <li>RANZY</li> <li>SERCE E</li> <li>SERCE E</li> <li>STOCE</li> <li>STOCE</li> <li>TOX</li> <li>SERCE E</li> <li>SERCE E</li></ul>		Alt Machine ME the Sit by pe fro TC Ky	& CY porty of I ipset that K, and KI em. tuation wh preservin riod of TC m 2015. XXO indus socera, KD	2017 Phone? releas uses 2 TCX OS are the 3 ore Kyocera g their produ IXO demand try is now be SS, NDK, and	maintai maintai otion o recover ing repi TXO.	Sept. add seems th cturers : ins over apacity o y, is cor resented	opted Intel at Kyocera supplying 40% share, during trinuing 1 by the 4,
				<ul> <li>Partran</li> <li>Partran</li> <li>Rearcos</li> <li>Rearcos</li></ul>		Alt Ma ch ND the Sit by pe fro TC Ky	& CY gority of I ipset that K, and KI em. tuation wh preservin riod of TC m 2015. XXO indus ocera, KD	2017 Phone? releas uses 2 TCX( DS are the 3 sere Kyocera g their produ IXO demand i IXO demand i IXO demand i IXO demand	sed in 3 0, and s manufa otion o recover ing rep TXO.	Sept. add seems th cturers : apacity o y, is cor resented	at Kyocera supplying 40% share, during trinuing i by the 4,
Maria Angela La Angela				17 • Partren • TEW • INS • RANCON • SELCO B • NOS •		Alt Ma oh ND the Sit by per fro TC Ky	& CY ajority of i ipset that ipset that	2017 Phone? releas uses 2 TOX OS are the 3 are Kyocera g their produ XXO demand try is now be XS, NDK, and	sed in 3 O, and s manufa maintai otion or recover ing repi TXO.	Sept. add seems th cturers : ins over apacity o y, is con resented	at Kyocera supplying 40% share, during trinuing 1 by the 4,

#### Quarterly Market Report Q1 2017 file)-

ased/Excel data/JPEG files of Teardown photos

#### hasis

ed companies, you need to purchase the corporate license. Please confer with us.

#### DRM



#### PHASE 1. CELLULAR TERMINAL SHIPMENT AND UPDATE

- 1. Cellular Terminal Quarterly Shipment History
- 2. Cellular Terminal Quarterly Shipment by Product Type
- 3. Cellular Terminal Quarterly Shipment by Standard
- 4. Cellular Terminal Annual Shipment
- 5.Annual Shipment History CY2000-CY2017
- 6. Annual Cellular Terminal Shipment Trend by Product Type
- 7. Annual Cellular Terminal Shipment Trend by Cellular Standard

### PHASE 2. SHIPMENT AND STATUS OF CELLULAR TERMINAL KEY MANUFACTURER

- 1. Cellular Terminal Shipment by Maker & Product Type 1Q 2014-1Q2017
- 2. Cellular Terminal Shipment by Maker & & Cellular Standard 1Q 2014-1Q2017
- 3. Annual Cellular Terminal Market Share Trend
- (1) Cellular Terminal Shipment by Manufacturer & Product Type CY2014-CY2017
- (2) Cellular Terminal Shipment by Manufacturer & Cellular Standard CY2014-CY2017
- 4. RF Platform Market Share by Cellular Terminal Manufacturer
- (1) UMTS RF Platform Market Share by Cellular Terminal Manufacturer Quarterly data: 1Q 2014-1Q2017

Annual data: CY2013-CY2017

(2) UMTS RF Platform Market Share by Cellular Terminal Manufacturer Quarterly data: 1Q 2014-1Q2017 Annual data: CY2013-CY2017

#### PHASE 3. RF Devices / Modules

#### For Cellular Market Trend

1. Front End Modules

- (1) Quarterly Front End Module Market Trend
- (2) Annual Front End Module Market Trend by Product
- (3) Detailed Data of Front End Module Marke
- (4) 1Q2017 : Front End Module Market Size & Trend by Product
- ①Antenna Switch Module
- 2 RX Module
- 3TX Module
- ④FEMiD
- (5)All-in-One FEM

6 PAMiD (7)PAiD **8**Filter Bank Ouplexer Bank 10Multiplexer(Quadplexer/Hexaplexer) 1)Antenna – Multiplexer 2. Antenna Switches (1) Antenna Switch Market Size in 1Q2017 Antenna Switch TOTAL Market Size Antenna Switch for Main RF Market Size by Throw Count Antenna Switch for Main RF Market Size by Substrate Antenna Switch for Diversity Market Size by Substrate (2) Quarterly Detailed Data of Antenna Switches (3) Annual Market Size of Antenna Switch in CY2017 Market Forecast of Antenna Switch Market Forecast of Antenna Switch for Main RF by Throw Count Market Forecast of Antenna Switch for Main RF by Substrate Market Forecast of Antenna Switch for Diversity by Substrate (4) Annual Detailed Data of Antenna Switch Market 3. Power Amplifier Module (1) Power Amplifier Module Market Size in 1Q2017 (2) Annual Market Size of Power Amplifier Module by Product Type in CY2017 (3) Annual Detailed Data of Power Amplifier Module Market 4. Duplexers (1) Duplexer Market Size in 1Q2017 (2) Annual Market Size of Duplexer by Band in CY2017 (3) Annual Detailed Data of Duplexer Market

5. Band Pass Filters

(1) Band Pass Filter Market Size in 1Q2017

(2) Annual Market Size of Band Pass Filter in CY2017

- 6. TCXOs
- (1) TCXO Market Size in 1Q2017

(2) Annual Market Size of TCXO in CY2017

### PHASE 4.RF COMPONENT/MODULE **KEY MANUFACTURER TEREND**

- 1. Front End Modules
- (1) Antenna Switch Module
- ASM Market Share for Q2 CY2017 Result & CY2017 Forecast
- ASM Market Share Breakdown per Product Type
- (2) RX Module

RX Module Market Share for 1Q CY2017 Result & CY2017 Forecast RX Module Market Share Breakdown per Product Type (3) TX Module TX Module Market Share for 1Q CY2017 Result & CY2017 Forecast TX Module Market Share Breakdown per Product Type (4) FEMiD FEMiD Market Share for 1Q CY2017 Result & CY2017 Forecast FEMiD Market Share Breakdown per Product Type (5) PAiD PAiD Market Share for 1Q CY2017 Result & CY2017 Forecast PAiD Market Share Breakdown per Product Type (6) Filter Bank Filter Bank Market Share for 1Q CY2017 Result & CY2017 Forecast Filter Bank Market Share Breakdown per Product Type (6) Duplexer Bank Duplexer Bank Market Share for 1Q CY2017 Result & CY2017 Forecast Duplexer Bank Market Share Breakdown per Product Type (7) Multiplexer Multiplexer Market Share for 1Q CY2017 Result & CY2017 Forecast Multiplexer Market Share Breakdown per Product Type 2. Antenna Switches (1) Antenna Switch Market Share for 1Q CY2017 Result & CY2017 Forecast Antenna Switch for Main RF Antenna Switch for Main RF =>SP7T (2) Quarterly Antenna Switch for Main RF Market Share Breakdown per Product Type (3) Annual Antenna Switch for Main RF Market Share Breakdown per Product Type (4) Quarterly Antenna Switch for Diversity Market Share Breakdown per Product Type (5) Annual Antenna Switch for Diversity Market Share Breakdown per Product Type (6) Antenna Switch Supply chain 3. Power Amplifier Module

(1) PAM Market Share for 1Q CY2017 Result & CY2017 Forecast (2) 3G/4G PAM Market Share for 1Q CY2017 Result & CY2017 Forecast (3) UMTS PAM Supply chain (4) M/M PAM Type & Supply Chain

# www.navian.co.jp

**RF** Devices/Modules For Cellular Terminal Quarterly Market Report 102017

- (5) M/M PAM Market Share for 1Q CY2017 Result & CY2017 Forecast
- (6) MM PA Shipment Breakdown per Manufacturer
- (7) Quarterly PAM Market Share Breakdown per Product Type
- (8) Annual Power Amplifier Module Market Share Breakdown

per Product Type

- 4. Duplexers
- (1) Duplexer Market Share for 1Q CY2017 Result & CY2017 Forecast
- (2) Duplexer Supply chain
- (3) Quarterly Duplexer Market Share Breakdown per Product Type
- (4) Annual Duplexer Market Share Breakdown per Product Type
- 5. Band Pass Filters
- (1) BPF Market Share for 1Q CY2017 Result & CY2017 Forecast
- (2) BPF Market Share history by Product Type: SAW & BAW
- 6. TCXOs
- (1) TCXO Market Share for 1Q CY2017 Result & CY2017 Forecast
- (2) TCXO Market Share Breakdown per Product Type
- (3) TCXO Supply chain

#### PHASE 5.Hot Products Teardown

1. Teardown Summary

Product outline: Product type/Release date/price/Network

RF Components / Modules useage

- 2. docomo N-01J
- Mobile router compatible with 4x4 MIMO for Band-42-
- 3. GALAXY S8 SM-G950FD
- Latest SAMSUNG Premium High-end Smartphone-
- 4. OPPO R9s
- Most Popular Product of OPPO-
- 5. OPPO A57
- Middle Range Smartphone of OPPO -

# ORDER FORM ATTN: NAVIAN INC. Fax : +81-3-5303-1304

## RF Devices/Modules For Cellular Terminal Quarterly Market Report English Version

	Price	Initial	
RF Devices/Modules For Quarterly Market Report		JPY168,000	
Annual Report (four quarterly issues)	From YY ( ), QTR. ( ) for one year. *Example: YY (11), QTR. (2).	JPY560,000	

\* Additional notes for companies with more than 10,000 employees on a consolidated basis.
 If you will share our reports between different departments or subsidiaries and affiliated companies, you need to purchase the corporate license. Please confer with us.

#### Annual subscribers (four quarterly issues) – please check ONE invoicing option below.

Full invoicing (invoiced upon first report delivery).

Split invoicing (quarter invoicing upon quarterly report delivery).

YOUR P.O. NUMBER		
	For our invoice refere	ncing purpose.

Date of order	(YYYY) / (I	(YY) / (MM)			
First name		Last name			
Company					
Job title		Department			
Address					
State/Province		Zip code	C	Country	
Contact Phone		FAX	·	·	
E-mail	@				

### Authorizing Signature

Signature Date

## CONTACT

ATTN: Yoshiyasu Andoh E-mail: andoh@navian.co.jp

Navian Inc. 2-18-2, Zenpukuji, Suginami-ku, Tokyo 167-0041, Japan Phone: +81-3-5303-1303 Fax: +81-3-5303-1304