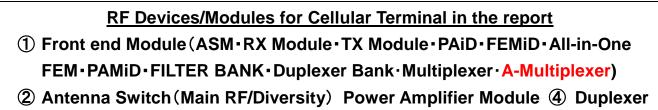
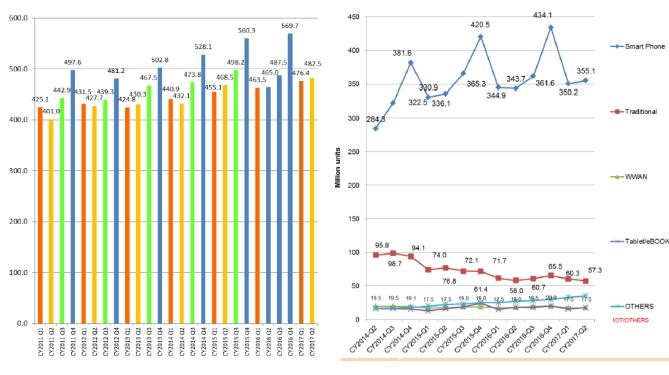
Navian Marketing Report

RF Devices/Modules For Cellular Terminal Quarterly Market Report Q2 2017 **Released on October 28th 2016**



(5)Band Pass Filter **(6)**TCXO



e-Book Reader **Tablet PC** Ř E-book C ablet

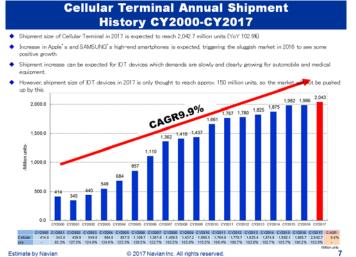







Traditional Handset







Outline of the report RF Devices/Modules For Cellular TerminalQuarterly Market Report Q2 2017 -CD-ROM (PDF file)-OThe date of issue November 24, 2017 The PDF file of 235 SLIDES : MS PowerPoint based/Excel data/JPEG files of Teardown photos OThe Documents of the report **OReport** price JP¥168.000 OAnnual subscription for four quarterly issues JP¥560,000(JP¥140,000/report) * Additional notes for companies with more than 10,000 employees on a consolidated basis. If you will share our reports between different departments or subsidiaries and affiliated companies, you need to purchase the corporate license. Please confer with us. Method of order OBY Attached FAX ORDER FORM Fax.+81-3-5303-1304 OBY Email order@navian.co.jp with your information as same as FAX ORDER FORM ■PAYMENT Please Bank Transfer in Japanese Yen to the bank account of the Navian, Inc. The report's bill will be sent with the report. Payment term is within 1 month after you receive the report. PUBLISHER

Navian Inc. http://www.navian.co.jp

Cellular Terminal Shipment History

Non-Voice

Adapter

Embeded Module

A N173

X

Voice

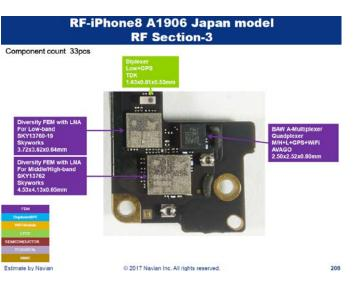
Report Sample

Market Forecast of Antenna Switch Module



- After peaking in 2015 when iPhone6S that mounts 2 ASM was released, ASM market has been gradually shrinking.
- Release of iPhone6S that uses 2 ASM, and many adoption cases of ASM in rapidly-growing LTE smartphones contributed to big expansion of ASM market in 2015.
- However, the demands rapidly shrank in 2016 due to release of non-ASM iPhone7, and other smartphones increasingly replacing ASM with FEM like TX Module and PAMiD. These triggered rapid shrinkage of ASM market.
- Even in 2017, ASM demands are shrinking. Market size in 2017 is expected to result in even further shrinkage, with 229.5 million pcs (YoY 46.2%) (quantity) and 144.4 million dollars (YoY 43.1%) (amount).

101





PHASE 1. CELLULAR TERMINAL SHIPMENT AND UPDATE

- 1. Cellular Terminal Quarterly Shipment History
- 2. Cellular Terminal Quarterly Shipment by Product Type
- 3. Cellular Terminal Quarterly Shipment by Standard
- 4. Cellular Terminal Annual Shipment
- 5.Annual Shipment History CY2000-CY2017
- 6. Annual Cellular Terminal Shipment Trend by Product Type
- 7. Annual Cellular Terminal Shipment Trend by Cellular Standard

PHASE 2. SHIPMENT AND STATUS OF CELLULAR TERMINAL KEY MANUFACTURER

- 1. Cellular Terminal Shipment by Maker & Product Type 1Q 2014-2Q2017
- 2. Cellular Terminal Shipment by Maker & & Cellular Standard 1Q 2014-2Q2017
- 3. Annual Cellular Terminal Market Share Trend
- (1) Cellular Terminal Shipment by Manufacturer & Product Type CY2014-CY2017
- (2) Cellular Terminal Shipment by Manufacturer & Cellular Standard CY2014-CY2017
- 4. RF Platform Market Share by Cellular Terminal Manufacturer
- (1) UMTS RF Platform Market Share by Cellular Terminal Manufacturer Quarterly data: 1Q 2014-2Q2017

Annual data: CY2013-CY2017

(2) UMTS RF Platform Market Share by Cellular Terminal Manufacturer Quarterly data: 1Q 2014-2Q2017 Annual data: CY2013-CY2017

PHASE 3. RF Devices / Modules

For Cellular Market Trend

1. Front End Modules

- (1) Quarterly Front End Module Market Trend
- (2) Annual Front End Module Market Trend by Product
- (3) Detailed Data of Front End Module Marke
- (4) 2Q2017 : Front End Module Market Size & Trend by Product
- ①Antenna Switch Module
- 2 RX Module
- ③TX Module
- ④FEMiD
- (5)All-in-One FEM

6 PAMiD (7)PAiD **8**Filter Bank Ouplexer Bank 10Multiplexer(Quadplexer/Hexaplexer) 1)Antenna – Multiplexer 2. Antenna Switches (1) Antenna Switch Market Size in 2Q2017 Antenna Switch TOTAL Market Size Antenna Switch for Main RF Market Size by Throw Count Antenna Switch for Main RF Market Size by Substrate Antenna Switch for Diversity Market Size by Substrate (2) Quarterly Detailed Data of Antenna Switches (3) Annual Market Size of Antenna Switch in CY2017 Market Forecast of Antenna Switch Market Forecast of Antenna Switch for Main RF by Throw Count Market Forecast of Antenna Switch for Main RF by Substrate Market Forecast of Antenna Switch for Diversity by Substrate (4) Annual Detailed Data of Antenna Switch Market 3. Power Amplifier Module (1) Power Amplifier Module Market Size in 2Q2017 (2) Annual Market Size of Power Amplifier Module by Product Type in CY2017 (3) Annual Detailed Data of Power Amplifier Module Market 4. Duplexers (1) Duplexer Market Size in 2Q2017 (2) Annual Market Size of Duplexer by Band in CY2017 (3) Annual Detailed Data of Duplexer Market

- 5. Band Pass Filters
- (1) Band Pass Filter Market Size in 2Q2017

(2) Annual Market Size of Band Pass Filter in CY2017

- 6. TCXOs
- (1) TCXO Market Size in 2Q2017
- (2) Annual Market Size of TCXO in CY2017

PHASE 4.RF COMPONENT/MODULE **KEY MANUFACTURER TEREND**

- 1. Front End Modules
- (1) Antenna Switch Module
- ASM Market Share for Q2 CY2017 Result & CY2017 Forecast
- ASM Market Share Breakdown per Product Type
- (2) RX Module

RX Module Market Share for Q2 CY2017 Result & CY2017 Forecast RX Module Market Share Breakdown per Product Type (3) TX Module TX Module Market Share for Q2 CY2017 Result & CY2017 Forecast TX Module Market Share Breakdown per Product Type (4) FEMiD FEMiD Market Share for Q2 CY2017 Result & CY2017 Forecast FEMiD Market Share Breakdown per Product Type (5) PAiD PAiD Market Share for Q2 CY2017 Result & CY2017 Forecast PAiD Market Share Breakdown per Product Type (6) Filter Bank Filter Bank Market Share for Q2 CY2017 Result & CY2017 Forecast Filter Bank Market Share Breakdown per Product Type (6) Duplexer Bank Duplexer Bank Market Share for Q2 CY2017 Result & CY2017 Forecast Duplexer Bank Market Share Breakdown per Product Type (7) Multiplexer Multiplexer Market Share for Q2 CY2017 Result & CY2017 Forecast Multiplexer Market Share Breakdown per Product Type 2. Antenna Switches (1) Antenna Switch Market Share for Q2 CY2017 Result & CY2017 Forecast Antenna Switch for Main RF Antenna Switch for Main RF =>SP7T (2) Quarterly Antenna Switch for Main RF Market Share Breakdown per Product Type (3) Annual Antenna Switch for Main RF Market Share Breakdown per Product Type (4) Quarterly Antenna Switch for Diversity Market Share Breakdown per Product Type (5) Annual Antenna Switch for Diversity Market Share Breakdown per Product Type (6) Antenna Switch Supply chain

3. Power Amplifier Module

(1) PAM Market Share for Q2 CY2017 Result & CY2017 Forecast (2) 3G/4G PAM Market Share for Q2 CY2017 Result & CY2017 Forecast (3) UMTS PAM Supply chain (4) M/M PAM Type & Supply Chain

www.navian.co.jp

RF Devices/Modules For Cellular Terminal Quarterly Market Report Q22017

- (5) M/M PAM Market Share for Q2 CY2017 Result & CY2017 Forecast
- (6) MM PA Shipment Breakdown per Manufacturer
- (7) Quarterly PAM Market Share Breakdown per Product Type
- (8) Annual Power Amplifier Module Market Share Breakdown

per Product Type

- 4. Duplexers
- (1) Duplexer Market Share for Q2 CY2017 Result & CY2017 Forecast
- (2) Duplexer Supply chain
- (3) Quarterly Duplexer Market Share Breakdown per Product Type
- (4) Annual Duplexer Market Share Breakdown per Product Type
- 5. Band Pass Filters
- (1) BPF Market Share for Q2 CY2017 Result & CY2017 Forecast
- (2) BPF Market Share history by Product Type: SAW & BAW
- 6. TCXOs
- (1) TCXO Market Share for Q2 CY2017 Result & CY2017 Forecast
- (2) TCXO Market Share Breakdown per Product Type
- (3) TCXO Supply chain

PHASE 5.Hot Products Teardown

1. Teardown Summary

Product outline: Product type/Release date/price/Network RF Components / Modules useage

- 2. iPhone8 A1906 Japan model
- (1) RF Components and Modules in iPhone 8/8+
- (2) RF Circuit Block-diagram Estimation
- (3) Motherboard pictures & Major components/modules
- (4) RF Section pictures & RF Components / Modules
- 3. GALAXY S8 SC-03J Japan docomo version
- (1) RF Circuit Block-diagram Estimation
- (2) Motherboard pictures & Major components/modules
- (3) RF Section pictures & RF Components / Modules
- 4. Xperia XZ Premium SO-04J
- (1) RF Circuit Block-diagram Estimation
- (2) Motherboard pictures & Major components/modules
- (3) RF Section pictures & RF Components / Modules
- 5. Xiaomi Mi 5C International version
- (1) RF Circuit Block-diagram Estimation
- (2) Motherboard pictures & Major components/modules
- (3) RF Section pictures & RF Components / Modules

ORDER FORM ATTN: NAVIAN INC. Fax : +81-3-5303-1304

RF Devices/Modules For Cellular Terminal Quarterly Market Report English Version

	Price	Initial	
RF Devices/Modules For Quarterly Market Report	JPY168,000		
Annual Report (four quarterly issues)			

* Additional notes for companies with more than 10,000 employees on a consolidated basis.
If you will share our reports between different departments or subsidiaries and affiliated companies, you need to purchase the corporate license. Please confer with us.

Annual subscribers (four quarterly issues) – please check ONE invoicing option below.

Full invoicing (invoiced upon first report delivery).

Split invoicing (quarter invoicing upon quarterly report delivery).

YOUR P.O. NUMBER	
	For our invoice referencing purpose.

Date of order	(YYYY) / (MM)		/ (DD)	
First name		Last name			
Company					
Job title		Department			
Address					
State/Province		Zip code		Country	
Contact Phone		FAX			
E-mail	@				

Authorizing Signature

Signature Date

CONTACT

ATTN: Yoshiyasu Andoh E-mail: andoh@navian.co.jp

Navian Inc. 2-18-2, Zenpukuji, Suginami-ku, Tokyo 167-0041, Japan Phone: +81-3-5303-1303 Fax: +81-3-5303-1304