Navian Marketing Report

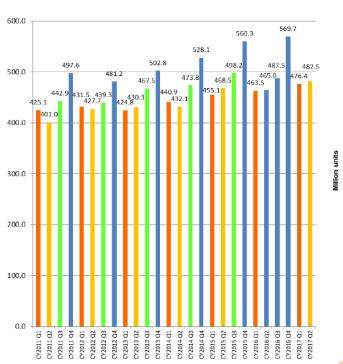
RF Devices/Modules For Cellular Terminal Ouarterly Market Report 10 2018

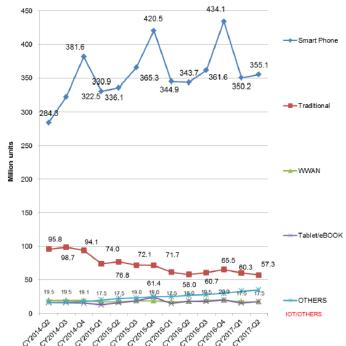
Released on August 20th 2018

RF Devices/Modules for Cellular Terminal in the report

- 1 Front end Module (ASM-RX Module · TX Module · PAiD · FEMiD · All-in-One FEM · PAMiD · FILTER BANK · Duplexer Bank · Multiplexer · A-Multiplexer)
- 2 Antenna Switch (Main RF/Diversity) Power Amplifier Module 4 Duplexer
- **5**Band Pass Filter **6**TCXO

Cellular Terminal Shipment History





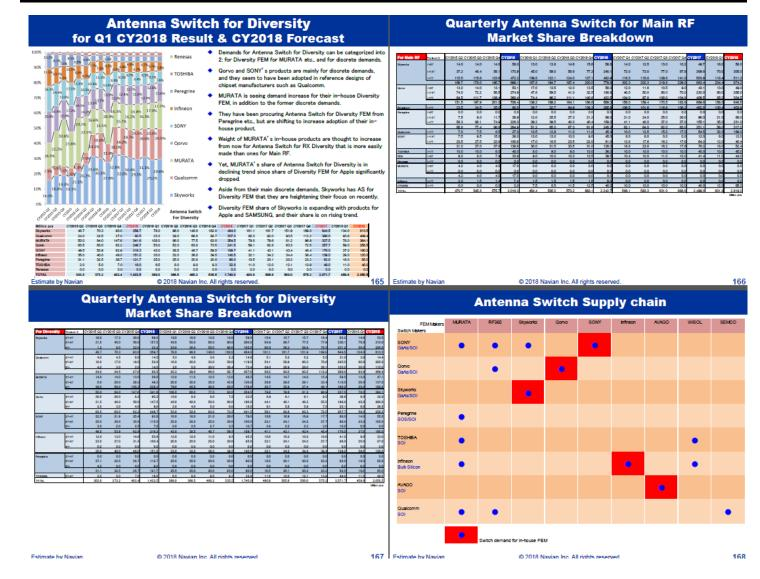








Report Sample



■<u>Outline of the report</u> RF Devices/Modules For Cellular TerminalQuarterly Market Report Q1 2018 -CD-ROM (PDF file)-

OThe date of issue August 20th 2018

OThe Documents of the report The PDF file of 224 SLIDES : MS PowerPoint based/Excel data/JPEG files of Teardown photos

OReport price JP¥168,000

OAnnual subscription for four quarterly issues JP¥560,000(JP¥140,000/report)

* Additional notes for companies with more than 10,000 employees on a consolidated basis.

If you will share our reports between different departments or subsidiaries and affiliated companies, you need to purchase the corporate license. Please confer with us.

■ Method of order

OBY Attached FAX ORDER FORM Fax.+81-3-5303-1304

OBY Email order@navian.co.jp with your information as same as FAX ORDER FORM

■ PAYMENT

Please Bank Transfer in Japanese Yen to the bank account of the Navian, Inc.

The report's bill will be sent with the report.

Payment term is within 1 month after you receive the report.

■PUBLISHER

Navian Inc. http://www.navian.co.jp

PHASE 1. CELLULAR TERMINAL SHIPMENT AND UPDATE

- 1. Cellular Terminal Quarterly Shipment History
- 2. Cellular Terminal Quarterly Shipment by Product Type
- 3. Cellular Terminal Quarterly Shipment by Standard
- 4. Cellular Terminal Annual Shipment
- 5. Annual Shipment History CY2000-CY2018
- 6. Annual Cellular Terminal Shipment Trend by Product Type
- 7. Annual Cellular Terminal Shipment Trend by Cellular Standard

PHASE 2. SHIPMENT AND STATUS OF CELLULAR TERMINAL KEY MANUFACTURER

- Cellular Terminal Shipment by Maker & Product Type
 1Q 2014-1Q2018
- 2. Cellular Terminal Shipment by Maker & & Cellular Standard 1Q 2014-1Q2018
- 3. Annual Cellular Terminal Market Share Trend
- (1) Cellular Terminal Shipment by Manufacturer & Product Type CY2014-CY2018
- (2) Cellular Terminal Shipment by Manufacturer & Cellular Standard CY2014-CY2018
- 4. RF Platform Market Share by Cellular Terminal Manufacturer
- (1) UMTS RF Platform Market Share by Cellular Terminal Manufacturer

Quarterly data: 1Q 2014-1Q2018 Annual data: CY2013-CY2018

(2) UMTS RF Platform Market Share by Cellular Terminal Manufacturer

Quarterly data: 1Q 2014-1Q2018 Annual data: CY2013-CY2018

PHASE 3. RF Devices / Modules

For Cellular Market Trend

- 1. Front End Modules
- (1) Quarterly Front End Module Market Trend
- (2) Annual Front End Module Market Trend by Product
- (3) Detailed Data of Front End Module Marke
- (4) 1Q2018 : Front End Module Market Size & Trend by Product
- ①Antenna Switch Module
- 2RX Module
- ③TX Module
- 4FEMiD
- ⑤All-in-One FEM

- 6PAMiD
- 7PAiD
- **®Filter Bank**
- 9 Duplexer Bank
- Multiplexer(Quadplexer/Hexaplexer)
- ①Antenna –Multiplexer
- 2. Antenna Switches
- (1) Antenna Switch Market Size in 1Q2018

Antenna Switch TOTAL Market Size

Antenna Switch for Main RF Market Size by Throw Count Antenna Switch for Main RF Market Size by Substrate

- Antenna Switch for Diversity Market Size by Substrate
- (3) Annual Market Size of Antenna Switch in CY2018

Market Forecast of Antenna Switch

(2) Quarterly Detailed Data of Antenna Switches

Market Forecast of Antenna Switch for Main RF by Throw Count
Market Forecast of Antenna Switch for Main RF by Substrate
Market Forecast of Antenna Switch for Diversity by Substrate

- (4) Annual Detailed Data of Antenna Switch Market
- 3. Power Amplifier Module
- (1) Power Amplifier Module Market Size in 1Q2018
- (2) Annual Market Size of Power Amplifier Module by Product Type in CY2018
- (3) Annual Detailed Data of Power Amplifier Module Market
- 4. Duplexers
- (1) Duplexer Market Size in 1Q2018
- (2) Annual Market Size of Duplexer by Band in CY2018
- (3) Annual Detailed Data of Duplexer Market
- 5. Band Pass Filters
- (1) Band Pass Filter Market Size in 1Q2018
- (2) Annual Market Size of Band Pass Filter in CY2018
- 6. TCXOs
- (1) TCXO Market Size in 1Q2018
- (2) Annual Market Size of TCXO in CY2018

PHASE 4.RF COMPONENT/MODULE KEY MANUFACTURER TEREND

- 1. Front End Modules
- (1) Antenna Switch Module

ASM Market Share for Q2 CY2018 Result & CY2018 Forecast ASM Market Share Breakdown per Product Type

(2) RX Module

RX Module Market Share for 1Q CY2018 Result & CY2018 Forecast RX Module Market Share Breakdown per Product Type

(3) TX Module

TX Module Market Share for 1Q CY2018 Result & CY2018 Forecast TX Module Market Share Breakdown per Product Type

(4) FEMiD

FEMiD Market Share for 1Q CY2018 Result & CY2018 Forecast FEMiD Market Share Breakdown per Product Type

(5) PAiD

PAiD Market Share for 1Q CY2018 Result & CY2018 Forecast PAiD Market Share Breakdown per Product Type

(6) Filter Bank

Filter Bank Market Share for 1Q CY2018 Result & CY2018 Forecast Filter Bank Market Share Breakdown per Product Type

(6) Duplexer Bank

Duplexer Bank Market Share for 1Q CY2018 Result & CY2018 Forecast

Duplexer Bank Market Share Breakdown per Product Type

(7) Multiplexer

Multiplexer Market Share for 1Q CY2018 Result & CY2018 Forecast Multiplexer Market Share Breakdown per Product Type

2. Antenna Switches

(1) Antenna Switch Market Share for 1Q CY2018 Result & CY2018 Forecast

Antenna Switch for Main RF

Antenna Switch for Main RF =>SP7T

(2) Quarterly Antenna Switch for Main RF Market Share Breakdown

per Product Type

(3) Annual Antenna Switch for Main RF Market Share Breakdown

per Product Type

(4) Quarterly Antenna Switch for Diversity Market Share Breakdown

per Product Type

(5) Annual Antenna Switch for Diversity Market Share Breakdown

per Product Type

- (6) Antenna Switch Supply chain
- 3. Power Amplifier Module
- (1) PAM Market Share for 1Q CY2018 Result & CY2018 Forecast
- (2) 3G/4G PAM Market Share for 1Q CY2018 Result & CY2018 Forecast
- (3) UMTS PAM Supply chain
- (4) M/M PAM Type & Supply Chain

- (5) M/M PAM Market Share for 1Q CY2018 Result & CY2018 Forecast
- (6) MM PA Shipment Breakdown per Manufacturer
- (7) Quarterly PAM Market Share Breakdown per Product Type
- (8) Annual Power Amplifier Module Market Share Breakdown

per Product Type

- 4. Duplexers
- (1) Duplexer Market Share for 1Q CY2018 Result & CY2018 Forecast
- (2) Duplexer Supply chain
- (3) Quarterly Duplexer Market Share Breakdown per Product Type
- (4) Annual Duplexer Market Share Breakdown per Product Type
- 5. Band Pass Filters
- (1) BPF Market Share for 1Q CY2018 Result & CY2018 Forecast
- (2) BPF Market Share history by Product Type: SAW & BAW
- 6. TCXOs
- (1) TCXO Market Share for 1Q CY2018 Result & CY2018 Forecast
- (2) TCXO Market Share Breakdown per Product Type
- (3) TCXO Supply chain

PHASE 5.Hot Products Teardown

1. Teardown Summary

Product outline: Product type/Release date/price/Network RF Components / Modules useage

- 2. GALAXY S9+ SM-G965U
- Latest SAMSUNG Flagship Smart phone US Version-
- 3. NOKIA 8 Sirocco
- Latest NOKIA Flagship Smart phone-
- 4. NOKIA 7Plus
- 5. NOKIA 6.1Latest NOKIA Low-end Smart phone-

- Latest NOKIA Middle-end Smart phone-

www.navian.co.jp

ORDER FORM ATTN: NAVIAN INC.

Fax: +81-3-5303-1304

RF Devices/Modules For Cellular Terminal Quarterly Market Report English Version

| | Price | Initial | | | | | |
|---|------------|---------|--|--|--|--|--|
| RF Devices/Modules Fo Quarterly Market Repor | JPY168,000 | | | | | | |
| Annual Report (four quarterly issues) | | | | | | | |

| corporate lice | license. Please confer with us. | | | | | | | | |
|---|---------------------------------|--------|------------|-------|-------------|----------------------|--|--|--|
| Annual subscribers (four quarterly issues) – please check ONE invoicing option below. Full invoicing (invoiced upon first report delivery). Split invoicing (quarter invoicing upon quarterly report delivery). | | | | | | | | | |
| YOUR P.O. NUMBER | | | | For | our invoice | referencing purpose. | | | |
| | | | | | | | | | |
| Date of order | (YYYY) | / (MM) | | / (DD |)) | | | | |
| First name | | | Last name | | | | | | |
| Company | | | | | | | | | |
| Job title | | | Department | | | | | | |
| Address | | | | | | | | | |
| State/Province | | | Zip code | | Country | | | | |
| Contact Phone | | | FAX | | | | | | |
| E-mail | | @ | | | | | | | |
| | | | | | | | | | |

Authorizing Signature

Signature Date

CONTACT

ATTN: Yoshiyasu Andoh E-mail: andoh@navian.co.jp

Navian Inc.

2-18-2, Zenpukuji, Suginami-ku, Tokyo 167-0041, Japan

Phone: +81-3-5303-1303 Fax: +81-3-5303-1304

^{*} Additional notes for companies with more than 10,000 employees on a consolidated basis.

If you will share our reports between different departments or subsidiaries and affiliated companies, you need to purchase the corporate license. Please confer with us.